It's time for something different



DOOR GLASS COLLECTION





RegaLead brings European design influence to the North American market

Combining unique design with proven performance is key to RegaLead's success around the world as a leading supplier of decorative glass for steel, fibreglass and PVC door markets.

RegaLead has been at the forefront of the decorative glass market in the UK for over three decades and has built a network of customers and dealers around the world with over 80 countries now having RegaLead representation. For the North American market, we have developed a range of decorative door lites that brings something a little different to the market, whilst surpassing the requirements of local codes for insulated glass quality, thermal performance and security.

The 2018-19 Decorative Glass Collection has products to suit all tastes and styles of home, ranging from the very traditional Dorchester leaded glass, through to the show-stopping contemporary designs of Modena and Murano which combine beautifully modern fused glass elements.

The range may be inspired by our European offering, but it is tailored to the requirements of North American manufacturers and the whole range of decorative glass is available in a wide range of sizes designed to suit the unique requirements of the market.



RegaLead are proud and active members of the leading Industry bodies in both the UK and North America and comply with all local code requirements and quality standards.





The entrance to your home is important, as first impressions really do count! We believe that decorative glass makes a statement that reflects your personal taste, style and character. Inspirational, beautiful and the ultimate in style, our decorative glass range has been created to provide you with a wealth of choice to enhance your entrance door and create a first

impression that counts. Using a range of decorative glass techniques from classic cames and bevels, through to the simple elegance of etched glass and our unique Cast Resin system, we are proud to present a range of stunning designs that will suit all tastes, budgets and homes.

I FAD ART

The Lead Art units are manufactured using a truly unique patented technique known as 'Future Units'. The hand-cut Spectrum Glass pieces are bonded to a sheet of tempered glass and then finished with RegaLead adhesive lead. This creates a truly stunning, double glazed insulated glass unit, with the added strength benefits 2 layers of tempered glass.



7INC ART

Our range of Zinc Art designs incorporate beautiful bevels or fused glass tiles against a background of etch-effect glass to create stunning contemporary designs. The glass elements are all hand-cut and outlined with fine zinc cames and then encapsulated inside a high performance insulated glass unit. The two designs we have selected for the Canadian market are truly unique and unlike anything else currently available.









Modena Page 10

ALU-CAME

Our Alu-Came units are a modern alternative to the more commonly used Zinc Art technique. Made with a combination of weldless, chrome finish, aluminum cames and a range of contemporary patterned glass, offset with hand-cut clear glass bevels. The Alu-Came ranges are particularly well suited to contemporary doors and combine beautifully with our Urban frame system.



Door and Sidelite Styles





22 x 48









22 x 11


22 x 64

22 x 36 Arch

FUSION ART

Our Fusion glass is manufactured by heating coloured and clear glass together at 1200°F until they start to melt and literally fuse together. Although fusing is one of the oldest decorative glass techniques known, it is the introduction of modern manufacturing equipment and insulated glass technologies that allow this stunning style to now be used effectively in DoorLites.





Symphony **Page 16**

CRYSTAL ART

Our Crystal Art panels which are manufactured in our production facility in Scotland, UK offer all the design aesthetics of traditional bevelled glass designs but with 'clear cames'. Not only are these glass panels elegantly designed, they are technologically advanced: The resin technology used in their manufacture adds incredible break through resistance and is 99% UV blocking.





Havana Page 18

CRYSTAL CAST

The stunningly modern 'slumped' glass textures of our Crystal Cast ranges bring something very different to the market at affordable prices. It is our unique resin casting system that allows us to make perfect replicas of original cast glass and create a finished glass design that is indistinguishable from the original but due to its manufacturing process is incredibly strong.





Serenity Page 20





Laguna Page 22

ETCH ART

The contemporary Etch Art designs are a combination of sandblasted glass with beautiful Fused or bevelled glass elements applied on the surface. This creates a stunning a 3D design effect. All our Etch Art units are supplied as double glazed, insulated glass units with the glass elements on the outer surface.



Murano **Page 24**







22 x 10 Half Moon

22 x 17

22 x 10 22 x 11





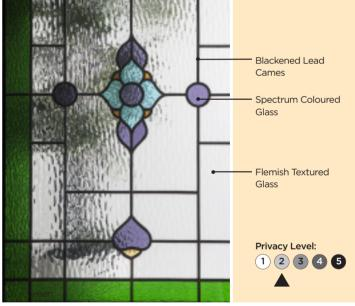






Dorchester

Genuine coloured Spectrum Glass with blackened lead combine to create this stunning leadlight design, reminiscent of the Victorian era. Using multi-patented 'Future Unit' technology, you can now have all the benefits of traditional leadlights, with the performance and thermal properties you would expect in your door.



Traditional





25 x 15



22 x 10






8 x 36

___..



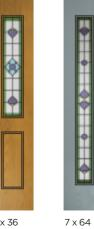




Order Codes

22 x 36	DDP8022
25 x 15	DDP17603
22 x 10	DDP17602
22 x 10 Half Moon	DDP8024
8 x 36	DDP8021
7 x 64	DDP8033A

Sidelites

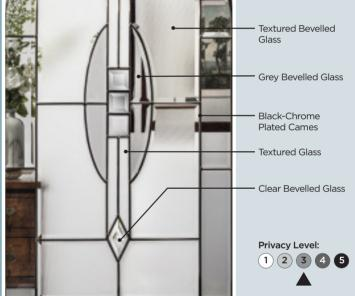


8 x 36



Reflections

This stunning contemporary design incorporates clear, textured and subtle grey glass in a striking design, where light beautifully refracts and reflects off the bevelled edges. The glass choices provide high levels of privacy whilst still allowing light to flood into your home. The design is manufactured using high gloss, black chrome cames.



Traditional



22 x 64



22 x 48









22 x 10 Half Moon







Contemporary



Sidelites



8 x 64 7 x 64

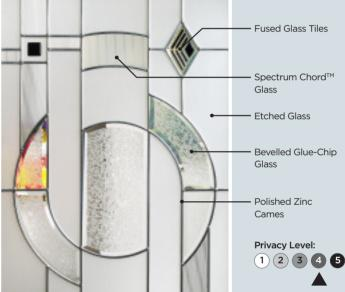
Order Codes

22 x 64		RL2221
22 x 48		RL1788
22 x 36		RL1782
25 x 15		RL2128
22 x 10		RL2127
22 x 10	Half Moon	RL1786
22 x 17		RL2222
8 x 36		RL1784
8 x 48		RL1789
8 x 64		RL2220
7 x 64		RL2219



Modena

A decorative glass first! Combining hand-made fused glass tiles within a traditional manufactured zinc art unit, Modena combines heritage and modernity beautifully. The sweeping curves of the bevelled glass contrast effectively with the linear Chord[™] glass and Fusion tiles and are set against an etched glass background.



Traditional





22 x 48

22 x 36










Order Codes

22 x 64		RL2129
22 x 48		RL1845
22 x 36		RL1928
22 x 36	Arch	RL1838
8 x 36	Left	RL1843L
8 x 36	Right	RL1843R
8 x 36	Sidelite	RL2223
8 x 48		RL2224
8 x 64		RL2226
7 x 64		RL2225

Sidelites

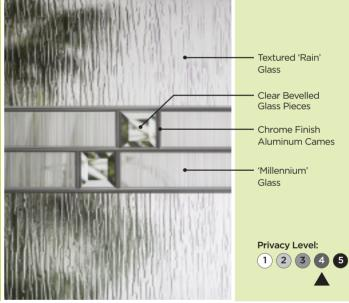






Horizon

Using the 'weld-free' chrome finish, aluminum cames combined with bevelled glass pieces and etched Millenium glass, Horizon is a truly stunning yet simple design that works equally well on traditional doors and more contemporary styles.



Traditional






22 x 10

Contemporary






8×8







Order Codes

22 x 48	RL2143
22 x 17	RL2145
22 x 10	RL1962
8 x 8	RL2144
8 x 48	RL2142
8 x 64	RL2217
8 x 80	RL2218
7 x 64	RL2216


Sidelites





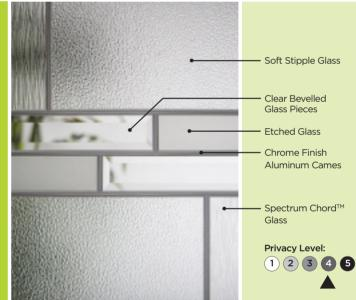
8 x 48

8 x 64 7 x 64



Element

The bold rectangular bevelled glass pieces are set against a background of softly textured stippled and Chord[™] glass to create the beautiful simplicity of our Element glass design. The 'weld-free' chrome finish, aluminum cames give more contemporary, clean lines than traditional cames. A truly modern decorative glass design.



Traditional





25 x 15



22 x 10

Contemporary





22 x 17







Order Codes

22 x 48	RL2148
25 x 15	RL2215
22 x 17	RL2150
22 x 10	RL1964
8 x 48	RL2147
8 x 64	RL2213
8 x 80	RL2214
7 x 64	RL2212

Sidelites





8 x 48

8 x 64 7 x 64



Symphony

Our latest addition to the Fusion range, Symphony creates a harmonious and uplifting glazing option for your entrance door using 100% genuine fused glass, encapsulated inside a high-performance insulated glass unit. The random textures created as the glass melts, means that every unit is unique and has a truly handcrafted look.



Traditional






22 x 36

25 x 15





22 x 10 Half Moon







Contemporary





22 x 10

Sidelites




\$ * 8 x 64 7 x 64

Order Codes

22 x 48		DDP5175
22 x 36		DDP5162
25 x 15		DDP17614
22 x 10		DDP17611
22 x 10 Ha	alf Moon	DDP5164
22 x 17		DDP17612
8 x 36		DDP5161
8 x 48		DDP5174
8 x 64		DDP5180
7 x 64		DDP5173A

22 x 17



Havana

Sophisticated, contemporary design incorporating various glass textures with clear 'came' lines. Havana is a twist on lineal Art Deco period style that is appealing, and provides insulated units with excellent acoustic values.



Traditional





22 x 36



25 x 15




22 x 10

Sidelites








Order Codes

22 x 48	DDP17645
22 x 36	DDP17644
25 x 15	DDP17643
22 x 10	DDP17642
8 x 48	DDP17640
7 x 64	DDP17641



Serenity

The delicately textured slumped glass design is a stunning alternative to patterned glass. Offering high levels of privacy, the traditional antique glass effect works ideally in any door where a subtle decorative glass is required.



Traditional





22 x 10


Contemporary







22 x 10 22 x 11



Sidelite



Order Codes

25 x 15	DDP17696
22 x 11	DDP17697
22 x 10	DDP16112
22 x 17	DDP17694
8 x 8	DDP17693
8 x 48	DDP17690








Laguna

Inspired by the ripples of sand on a beach, Laguna is a beautiful cast glass design with a truly 3-dimensional effect. The contrasting textures work in harmony with each other and create a decorative glass effect that is striking yet simple. It works equally as well in traditional or more contemporary door designs.



Traditional






22 x 10

Contemporary





22 x 10 22 x 11



Sidelites



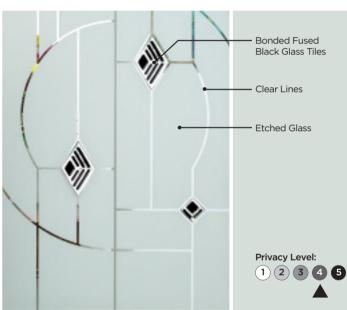
8 x 48

8 x 64 7 x 64

Order Codes

25 x 15	DDP17706
22 x 17	DDP17704
22 x 11	DDP17707
22 x 10	DDP16111
8 x 48	DDP17700
8 x 64	DDP17709
7 x 64	DDP17708





Murano

Inspired by the masters of elegance, the Murano 'oozes' Italian flair and charm. An imaginative fusion of linear motifs and bold sweeping curves, Murano is our most popular design in our Etch and Fusion Art range and creates a truly personal statement.

The fusion tiles are on the outer face of the glass.

Traditional



22 x 48



22 x 36



ş

8 x 36





22 x 10 Half Moon



Contemporary






22 x 10

Sidelites



Order Codes

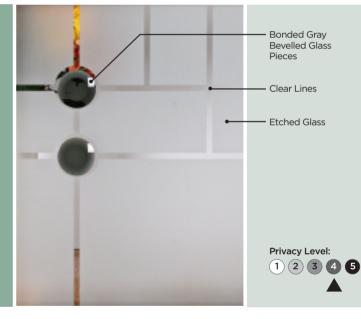
22 x 48		DDP0955
22 x 36		DDP0942
8 x 36	Left	DDP0940L
8 x 36	Right	DDP0940R
22 x 10		DDP17621
22 x 10	Half Moon	DDP0944
22 x 17		DDP17622 A
8 x 48		DDP0954
8 x 64		DDP0953
7 x 64		DDP0953A





Sienna

Inspired by contemporary glass design, Sienna has proven to be one of our most popular designs. The simple geometry of the clear lines are completed with the gray bevelled glass circles, to create a truly modern design.



The glass bevels are on the outer face of the glass.

Traditional







22 x 48











25 x 15

22 x 10

22 x 64







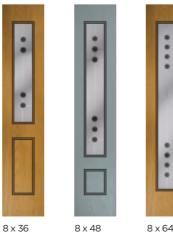
Contemporary





22 x 10

Sidelites




8 x 64 7 x 64

Order Codes

22 x 64	DDP17631
22 x 48	DDP17630
22 x 36	DDP17637
25 x 15	DDP17629
22 x 10	DDP17633
22 x 17	DDP17634
8 x 36	DDP17635
8 x 36 Sidelite	DDP17635A
8 x 48	DDP17628
8 x 64	DDP17638
7 x 64	DDP17639

22 x 17





Kensington

The Kensington range of glass is simplistic, but elegant. The 'half inch' clear border combined with sandblasted centre glass allows just the perfect amount of light to flood through the entrance of your home.

Traditional





22 x 48



22 x 36





22 x 10



22 x 10 Half Moon



Contemporary









Order Codes

22 x 64		DDP15222
22 x 48		DDP15225
22 x 36		DDP15202
25 x 15		DDP15229A
22 x 10		DDP17660
22 x 10	Half Moon	DDP15219
22 x 17		DDP17662
22 x 11		DDP17661
8 x 36		DDP15201
8 x 48		DDP15224
8 x 64		DDP15223
8 x 80		DDP17659
7 x 64		DDP15223A

22 x 17


22 x 10 22 x 11

Frame Options

The RegaLead range of Decorative Door Glass is available in a range of frames manufactured from varying materials and profiles to enhance the glass, with both traditional and contemporary detailing.

Urban Frame


Our latest frame option, manufactured from a hybrid of aluminum and PVC, offers contemporary aesthetics with un-paralleled thermal and security performance. The Urban frame is a unique 3-part system with a slim aluminum external frame combined with a screw together, thermal break, PVC interior. The system is fully deglazeable and has been rigorously tested for security (UK Standard PAS24 and Police Secure by Design Accredited) and weather and air-tightness (AAMA/WDMA/CSA101/I.S.2/A400-08).




Exterior Options



Anodised Aluminum



Clay Grained - Paintable/Stainable



Smooth White - Paintable

Interior Options





PVC Screw Cover

Clip-on Cover Cap

PVC Frame


Our traditional frame is manufactured from cellular PVC to give excellent thermal and security properties. Available in both a smooth and grained versions with neatly concealed screw fixing.

Exterior Options




Traditional Grained

Interior Options



Traditional Smooth



TriSYS[®] Frame


The TriSYS® frame is a unique 3-part

single piece cover cap on the interior to give improved aesthetics and is simple to de-glaze and re-glaze.

system with an injection moulded

Interior

Exterior



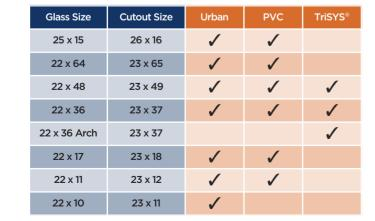
Traditional Grained



Traditional Smooth



Glass Size	Cutout Size	Urban	PVC	TriSYS®
22 x 10 Moon	23 x 11			\checkmark
8 x 80	9 x 81	\checkmark		
8 x 64	9 x 65	\checkmark	\checkmark	1
8 x 48	9 x 49	\checkmark	\checkmark	1
8 x 36	9 x 37	\checkmark	\checkmark	\checkmark
8 x 8	9 x 9	\checkmark		
7 x 64	8 x 65	\checkmark	\checkmark	\checkmark



www.aribell.ca

Aribell Products Limited

Telephone 905.669.5001 ↓ Fax 905.669.5030 Email:info@aribell.ca

